SGM304, SGM365, SGM466

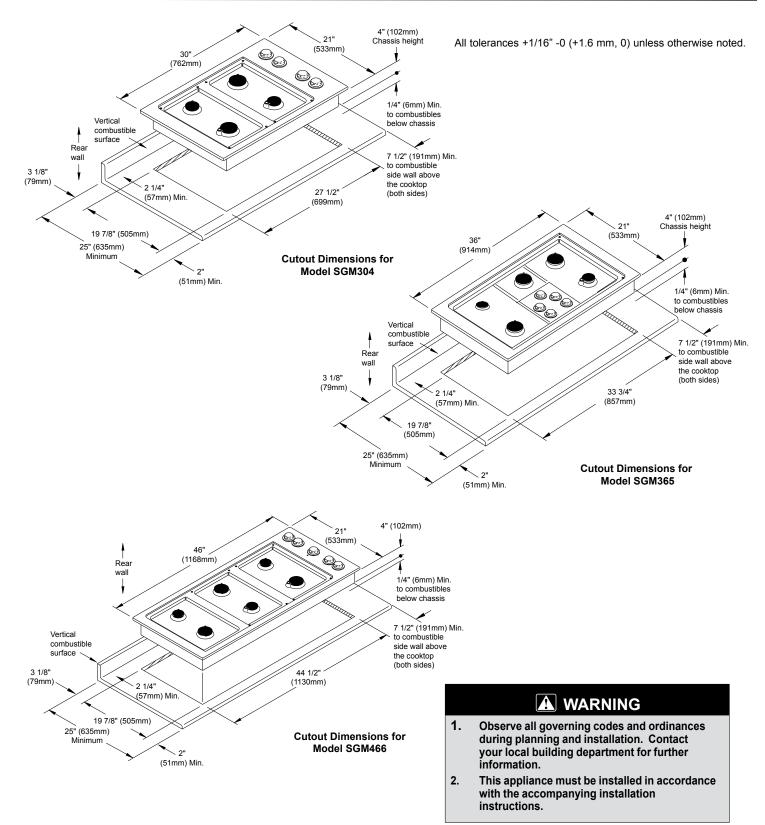


Revised 07/18/08

30", 36", 46" Wide, Preference™ Gas Cooktops

1/2

PLANNING GUIDE



SGM304, SGM365, SGM466

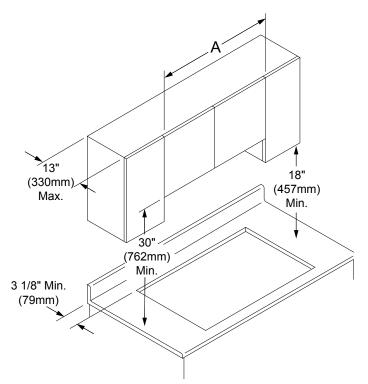


Revised 07/18/08 30", 36", 46" Wide, Preference™ Gas Cooktops

2/2

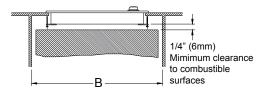
PLANNING GUIDE

All tolerances +1/16" -0 (+1.6 mm, 0) unless otherwise noted.



Clearances to Combustibles

Model	"A" Minimum	"A" Maximum
SGM304	30" (762mm)	36" (914mm)
SGM365	36" (914mm)	42" (1067mm)
SGM466	48" (1219mm)	54" (1372mm)



Under Cabinet Clearances - Front View

Model	"B" Minimum
SGM304	29" (737mm)
SGM365	35 1/4" (895mm)
SGM466	46" (1168mm)



NOTES:

- Factory installed liquid propane (LP) special ordered.
- Cooktop is supplied with a 48" (1219mm) power cord, with a three prong grounded plug.
- Utilities are located in the right rear corner of the cooktop.
- See the Combination Installation (CI) section if installing with a downdraft, wall oven, or warming oven.

	SGM304 SGM365 SGM466	SGM304LP SGM365LP SGM466LP
Gas Type	Natural Gas	LP Gas
Manifold Pressure	5" Water Column	10" Water Column
Min. Gas Supply Pressure **	6" Water Column	11" Water Column
Total Connected Load	0.25 Amps (0.03 kW)	0.25 Amps (0.03 kW)
Circuit Requirement	120 Vac, 60 Hz, 15 Amp	120 Vac, 60 Hz, 15 Amp

Web: http://www.Dacor.com

Corporate Phone: 800-793-0093